

Made for more



GWM Ute

GO WITH MORE


GWM Ute. Made for more.

Contents	Page 1
Introduction	Page 2
Design	Page 6
Performance	Page 10
Technology	Page 16
Safety	Page 18
Colour	Page 22
Dimensions	Page 24
Specifications	Page 26

Introduction

- Page 22 Page 24
- Page 26

- Page 1
- Page 2
- Page 6



Say hello to GWM.

GWM is a world-renowned vehicle manufacturer capable of designing and producing SUVs, utes and powertrains simultaneously. At GWM, everything we do is grounded in our corporate philosophy: 'improving little by little every day.'

From building world-class research and development systems, which enable continuous innovation, to following the 'excessive investment' principle, which drives industry leadership, we relentlessly put our philosophy into practice. With nearly 8 million sales to date, in more than 170 countries (and counting), we are the No. 1 SUV brand in the world's largest market and have been for the past 9 years. Our brand vision is to pioneer global mobility solutions, which use innovative technology to deliver a more pleasurable driving experience. Through innovation and global collaboration, we continue to improve our vehicles' reliability, safety, performance, design and technology.

Tough never looked so good.

GWM UTE

The GWM Ute doesn't just look confident. It also has the strength and capability to match.

Introduction

an





Don't be fooled by its rugged exterior, the GWM Ute is as comfortable as they come. Experience a smooth ride, even over rough terrain, thanks to the independent front suspension combined with heavy duty rear leaf suspension for outstanding load-carrying.

Discover the thrill of driving in the refined, European designed cabin, with best-in-class legroom and all the features you need. Depending on the model, the driver and passengers can also feel the benefit of heated power-adjustable seats, a clever 360 degree camera and a huge 7 inch colour instrument cluster^.





Rugged on the outside. Luxurious inside.

7

^Cannon-X variant only

Design



Integrated tailgate step ladder



Signature chrome grille



Quilted leather accented interior*

*Cannon-X variant only

Powered by performance.



Powered by a responsive 2.0 litre turbo diesel engine delivering 120kW and 400Nm, the GWM Ute is a capable partner for just about anything.

When mated to the ZF 8-speed automatic transmission, the driving experience is nothing short of impressive whether carrying a light load or towing the boat or caravan.

The advanced 4x4 system engineered by respected global supplier Borg Warner provides the driver with superior technology including a rear differential lock* and 4WD low range to tackle tough off-road environments with ease.

*4x4 variants only

Performance

Powered by a responsive 2.0 litre turbo diesel engine delivering 120kW and 400 Nm.

Performance



Performance




All the tech you need.

Staying connected has never been easier with Apple CarPlay[®] and Android Auto[™] standard across the GWM Ute range and displayed on a crystal clear 9 inch colour touchscreen for infotainment on demand.

There's also the added benefit of Wireless Charging*, a dedicated Dash Cam USB Port, Keyless Entry and Push button Start. The GWM Ute truly is one of the most advanced and convenient utes available today.

*Cannon-X variant only





Born tough. Built smart.





ANCAP Safety test

The GWM Ute was born to tackle the toughest jobs but it was also built smart with a full suite of comprehensive safety systems designed to protect occupants and other road users.

Having achieved the highest possible 5 star safety rating by ANCAP in 2021, the GWM Ute comes with a number of advanced safety features including Autonomous Emergency Braking (AEB), Lane Keep Assist and Adaptive Cruise Control. Whether at work or play, you can be sure that GWM is looking out for you.




Protection from all angles.

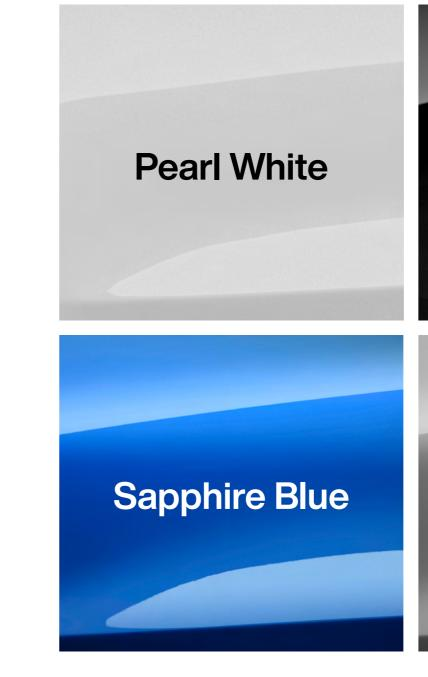
Smart tech, active and passive safety features and front and side monitoring mean worry-free travel.

Safety

GWM vehicles are available in a range of stunning contemporary colours.







Colour.

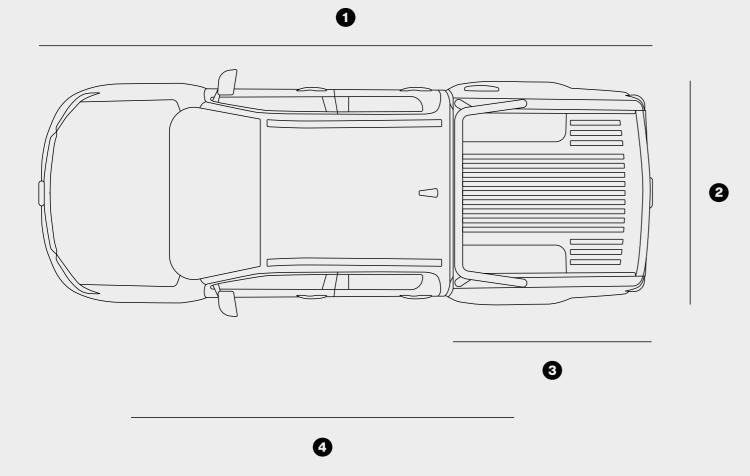
Crystal Black


Pittsburgh Silver

Colour



- Wheelbase: 3230mm
- Tray: 1520x1520mm
 Width: 1934mm





6

Dimensions.

*Cannon-X dimensions shown

Dimensions

		Cannon-L 4x2	Cannon-L 4x4	Cannon-X
Dimensions	Length/Width/Height (mm)	5410 x 1934 x 1886	5410 x 1934 x 1886	5410 x 1934 x 1886
	Wheelbase (mm)	3230	3230	3230
Engine	2.0L Turbo Diesel			
	Displacement (cm ³)	1996	1996	1996
	Max power (kW@rpm)	120 @ 3600	120 @ 3600	120 @ 3600
	Max torque (Nm@rpm)	400 @ 1500 - 2500	400 @ 1500 - 2500	400 @ 1500 - 2500
	Bore x stroke (mm)	83.1 x 92	83.1 x 92	83.1x 92
	Compression ratio	16.2:1	16.2:1	16.2:1
	Fuel economy (L/100km) combined2	8.4	9.4	9.4
	Recommended fuel octane rating	Diesel	Diesel	Diesel
Fransmission	ZF 8-Speed Automatic	•		•
	Driveline	4X2	4X4	4X4
	Gear ratios	1st 5.000:1, 2nd 3.200:1, 3rd 2.143:1, 4th 1.720:1, 5th 1.314:1, 6th 1.000:1, 7th 0.822:1, 8th 0.640:1, Reverse 3.456:1	1st 5.000:1, 2nd 3.200:1, 3rd 2.143:1, 4th 1.720:1, 5th 1.314:1, 6th 1.000:1, 7th 0.822:1, 8th 0.640:1, Reverse 3.456:1	1st 5.000:1, 2nd 3.200:1, 3rd 2.143:1, 4th 1.720:1, 5th 1.314:1, 6th 1.000:1, 7th 0.822:1, 8th 0.640:1, Reverse 3.456:1
Wheels	Size	8" Luxury Alloy Wheel	18" Luxury Alloy Wheel	18" Luxury Alloy Wheel
	Spare wheel	Spare Tyre 265/60 R18	Spare Tyre 265/60 R18	Spare Tyre 265/60 R18
Brakes	Front and rear	Front: Ve	ntilated disc brake / Rear: Ventialed c	lisc brake
	Electronic park brake	•		•
Steering	Steering type and system		Electric / Rack & Pinion	
-	Turning circle – kerb to kerb (m)	13.1	13.1	13.1
Suspension	Suspension	Front: Double Wishbone / Rear: Leaf Spring		
Veights & capacities	Towing capacity – with trailer brakes (kg)	3,000	3,000	3,000
	Towing capacity – without trailer brakes (kg)	750	750	750
	Maximum downball weight (kg)	300	300	300
	Maximum payload (kg)	1,050	1,050	1,050
	Kerb weight (kg)	2,100	2,100	2,100
	GVM (kg)	3,150	3,150	3,150
	GCM (kg)	5,555	5,555	5,555
	Seating capacity	5	5	5
	Fuel tank capacity (L)	78	78	78
Chassis & steering	Electric Power Assist Steering Power Assist Steering Modes (Comfort, Normal, Sport)	•		•
	Driving Modes (Standard, Economy, Sport, 4L)	•	•	•
	Hydraulic engine mount	•		•
Exterior	Chrome Plating Front Grill			•
	Front Bumper (Body Colour)			
		•		
	Rear Bumper (Body Colour)	•		
	Electroplated Exterior Door Mirror	•		•
		-	1 🔶 I	
	Electroplated Door Handle	•		
	Electroplated Door Handle Fender Arch (Body Colour)	•		•
		•		•


Specifications.

		Cannon-L 4x2	Cannon-L 4x4	Cannon-X
Exterior Continued	Shark Fin Antenna	•		•
	Rear Recovery Point	•	•	•
	Easy up & down tail gate	•		•
	Cargo Ladder	•		
	Special Anti-Rust Protection			
	Engine Cover			
Interior	Black Interior - Standard			
			• • • • • • • • • • • • • • • • • • •	
	Black Interior - Luxury			•
	Polyester Steering Wheel	•		
	Microfibre Leather Steering Wheel	•	•	•
	2-way Adjustable Steering Column (up & down)	•	•	
	4-way Adjustable Steering Column			•
	Paddle Shifter	•		
	Electronic Gear Shift			
	3.5 Inch Colour Instrument Cluster +Light Adjustable	•	•	
	7 inch Colour Instrument Cluster			•
	USB Port for Dash Cam			•
	12V Power Outlet	•		•
	Front USB Port (2) + Rear USB charging Port (1)	•	•	•
	220V Power Outlet	•		
	Wireless Charging			
	Sunglass holder	•		
Seats	Comfort-Tek Accented Leather	•		
	Leather Accented Seat			•
	Heated Front Seats	•		•
	6-way manual adjustable driver's seat			
	6-way power adjustable driver's seat	•	•	•
	4-way manual adjustable			
	passenger seat	•		
	4-way power adjustable passenger seat			•
	Second row 60:40 split seats			•
	Rear row armrest			•
	Middle headrest second row	•		•
Entertainment	Bluetooth Hands-free			
	communication	-		
	Radio AM/FM	•		•
	9" Touch LCD Screen	•		
	Apple Carplay+ Android Auto			
	6 Speakers	•	•	•
Security	1 Smart Key + 1 ordinary key	•		
	2 Smart Keys			•
	Engine Immobilizer	•		
	Remote Central Lock & Automatic Locking Function	•		•
	Privacy Glass			
	Front & Rear Electric Windows	•		
	Driver Window + One Touch Up & Down + Anti-Pinch	•		
	Four Window + One Touch U			
	& Down + Anti-Pinch			–

Specifications

		Cannon-L 4x2	Cannon-L 4x4	Cannon-X
Security Continued	Power Adjustable Door Mirrors + Electric Folding + Indicator	•	•	•
	Anti-Glare Rearview Mirror - Automatic	٠	•	•
	Hot Line Defroster- Rear Window	•	•	•
	Sun Visor With Mirror - Passenger Side	•	•	•
Safety	Keyless Entry + Push-Button Start	•	•	•
	Dynamic Steering Torque System (DST)	•	•	•
	Electronic Stability Program (ESP)	•	•	•
	Traction Control System (TCS)	•	•	•
	Collision Automatic Unlock Function & Fuel Cut Function	•	•	•
	Hill-Start Assist Control & Hill Descent Control	•	•	•
	Forward Collision Warning (FCW) + AEB (Pedestrian)	•	•	•
	Lane Departure Warning + Lane Keeping Assist	•	•	•
	Lane Change Assist	•	•	•
	Door Open Warning	•	•	•
	Adaptive Cruise Control	•		•
	Traffic Sign Recognition System + Overspeed Warning	٠	•	•
	Tyre Pressure Monitoring System	۲	•	•
	Front Sensor - 2	•		•
	Rear Sensor - 2	•		
	360 Around View Camera	•	•	•
	Dual Front, Side, & Curtain Airbags	٠	•	•
	Front Centre Airbag	•		•
	Seatbelt Unfasten Warning System - All seats	٠	•	•
	Rear Seat Belt With Pre-Tensioner / Load Limiter +Three-Point Rear Central Seat Belt	•	•	•
	Children Seats ISOFIX Device + 2 Rear Anchor Points	•	•	•
	Rear Door Child Safety Lock			
	Speed Sensing Central Door Lock (15 km/h)	•	•	•
	Rear Differential lock			•
	Speed Warning (Warning Speed Manual Set)	•	•	•
	Triangular Warning Sign			•

		Cannon-L 4x2	Cannon-L 4x4	Cannon-X
Lighting	LED Headlights (High & Low Beam)	•	•	•
	Automatic Headlights	•		•
	Electric Height Adjustment Headlights	٠	•	٠
	LED indicator lamp-Waterflow style	•	•	٠
	Headlight With Follow Me Home Function	•	•	۲
	Front fog lamp with steering automatic lighting	•	•	•
	Daytime Running Lights	•		٠
	Rear Fog Lights	•		•
	LED Tail Light	•		•
	High Position Brake Lights-LED	•		•
	Ceiling Light	•		•
Air Conditioning	Automatic A/C	•		•
	Rear A/C Vents			
	A/C With Pollen Filter			



Specifications.

Specifications



For more information visit gwmanz.com/nz

GWM New Zealand reserve the right to alter vehicle specifications and equipment levels without notice. Some equipment featured on vehicles in this brochure may not be available or may be optional. To the extent permitted by law, GWM New Zealand shall not be liable to any person as a result of reliance on the content of the brochure. Always check with your local GWM Dealer for the latest product specifications.

Information in this brochure is current as at 10/05/2023. Edition Code: GWMNZ 10-05-2023. Copyright © GWMNZ . All rights reserved.